

Hermes

General Purpose Robot Platform



- Small- to medium-sized robot development
- Highly adaptable and scalable
- Powerful optional functions

Learn more >



PLEASE READ THE DATA SHEET CAREFULLY BEFORE USE

Table of Contents

1.	Introduction	3
2.	Introduction to Hermes Features	4
2.1	Autonomous Path-Finding	4
2.2	Robot Collaboration	4
2.3	Cross-Floor Delivery	4
2.4	Smart Obstacle Avoidance	4
2.5	Comprehensive Safety	4
2.6	Autonomous Recharging	5
3.	Hermes Schematic Diagram	6
4.	Hermes Charging Stand	7
4.		••••••
4. 5.	Parameters	
		8
5.	Parameters	8 11
5. 6.	Parameters Commercial Scenarios	 8 11 11
5. 6. 6.1	Parameters Commercial Scenarios Restaurants and Ballrooms	 8 11 11
5. 6. 6.1 6.2	Parameters Commercial Scenarios Restaurants and Ballrooms Hotels	8 11 11 11

1. Introduction

Developed by Slamtec, Hermes is a scalable and low-cost robot platform capable of meeting the needs of small-to medium-sized robot application development in areas such as smart patrol robots, container transportation robots, hotel delivery robots, food delivery robots, and more.

Autonomous Localization and Navigation

The built-in SLAMCUBE autonomous localization and navigation system kit enables path-finding and localization and navigation features to help robots figure out where they are, where they should go, and the best way to get there. Hermes is capable of performing a variety of tasks across different commercial environments.

Multi-Sensor Data Fusion

Multi-sensor data fusion technology is an effective way to improve the sensing capability of robotic systems. Hermes uses multi-sensor data fusion technology to effectively realize high degrees of autonomy and awareness in unpredictable environments. Fitted with equipment such as lidar, magnetic sensors, depth cameras, and bumper sensors, Hermes can implement autonomous mapping, localization, and navigation by flexibly responding to complex and ever-changing operational environments.



2. Introduction to Hermes Features

2.1 Autonomous Path-Finding

The built-in SLAMCUBE autonomous localization and navigation system kit enables path-finding and localization and navigation features to help robots figure out where they are, where they should go, and the best way to get there. Hermes is capable of performing a variety of tasks across different commercial environments. Hermes is capable of autonomous localization and path-finding in accordance with task target points, implementing autonomous movement.

2.2 Robot Collaboration

Hermes supports multi-robot collaboration to meet the needs of multi-task operations in complex environments during peak periods. Hermes supports local area network (LAN) and cloud platform collaborative operations, along with the dynamic adjustment of both speed and delivery routes in accordance with the environment to realize efficient, safe, and reliable multi-point delivery.

2.3 Cross-Floor Delivery

The Smart Elevator Control 3.0 system provides accurate detection of elevator statuses along with callcontrol functionality to provide efficient and reliable solutions that help hotel delivery robots autonomously navigate elevators in cross-floor scenarios. Through our API interfaces, Smart Elevator Control 3.0, as a relatively independent set of solutions, can also be integrated with other smart devices or third-party applications to meet the differentiated customization needs of customers.

2.4 Smart Obstacle Avoidance

The multi-sensor fusion technology of Hermes provides rapid and accurate identification of surrounding active environments, enabling smart obstacle avoidance and greatly reducing the chances of safety incidents.

2.5 Comprehensive Safety

Hermes uses multi-sensor fusion methods such as dual-depth cameras, bumper sensors, and lidar to accurately identify and avoid both moving and static obstacles. The robot also supports fall avoidance, collision avoidance, and emergency braking functionality to ensure comprehensive safety during the move process.

4

2.6 Autonomous Recharging

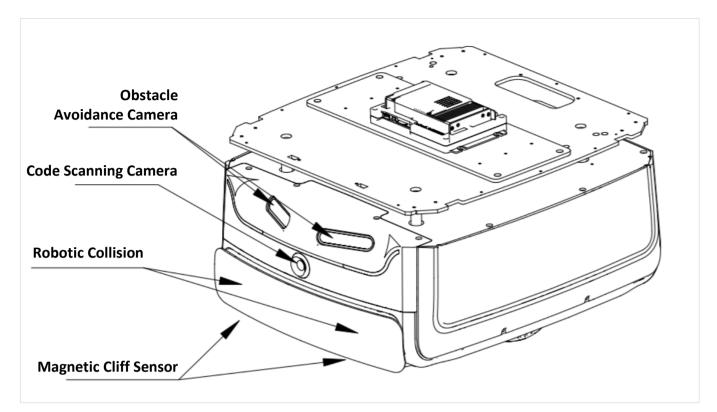
Sufficient power is ensured for Hermes to complete assigned tasks smoothly. Hermes automatically returns to the charging station when its battery charge falls below a configured threshold.

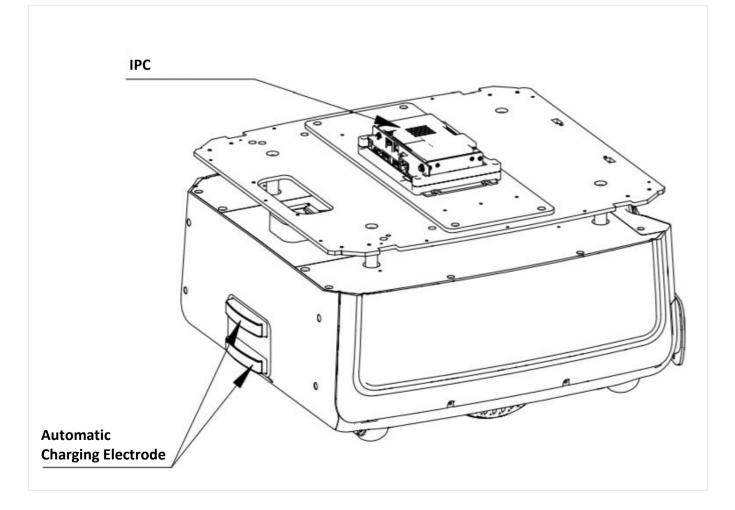
Special note: the automatic recharge function cannot be triggered only under the condition of that

combined with upper machine with delivery and disinfection plug-in or customized models.

<u>SL</u>\MTEC

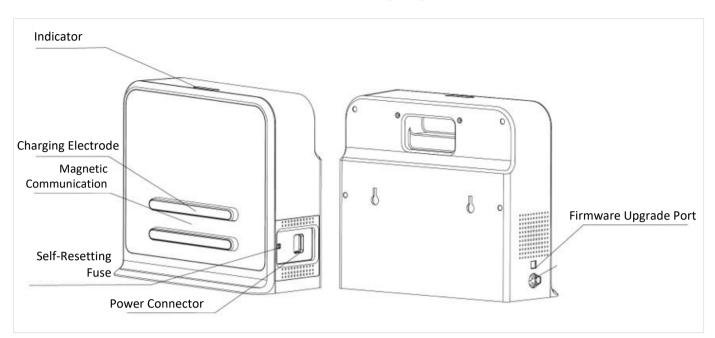
3. Hermes Schematic Diagram





<u>SL</u>\MTEC

4. Hermes Charging Stand



5. Parameters

Name		Hermes	
Core Features		SLAM Localization and Navigation	
ltem		Index	Value
Mass and Volume		Length x Width	545 x 465 mm
		Height	272 mm (excludes controller)
		Weight	40 kg (excludes controller)
		Rated load	50 kg
		Max load (parallel cement pavement)	80kg
	Lidar Sensor	Max Scan Radius (90% Surface Reflective Rate)	30m, 360°
		Quantity	2 units
Sensor	Depth Camera Sensor	Detection Range	0.3m-3.5m(changed by the condition of illumination)
Performance Parameters		Field of View (FOV)	Single H:75°±3° V:51°±3° Double H:146.5° V:69.7°
		Quantity	2 units
	Boundary Sensor	Max Detection Range	3.5cm
		Quantity	2 units
	Bumper Sensor	Trigger Method	Physical Collision
N da una inca		Map Resolution	5 cm
Mapping Performance		Max Mapping Area	500m x 500m
		Max Move Speed	1.0m/s (Can be customized1.2 m/s)
Motion	Parameters	Max Cross Slope	16°
		Passing Obstacle Height	2 cm
		Passing Obstacle Width	4 cm

<u>SL</u>\MTEC

		Ethernet	1x RJ45 Gigabit Ethernet Port
	Hardware Port	Power Connector	DC 24V 9.5A DC12V 2A
		Wi-Fi	2.4 GHz
		4G	1x 4G
		SIM card slot	1 unit
User Port		HDMI	1x HDMI
		Audio	1x 3.5mm Headset Socket 1x LINE_MIC Audio Jack (Co-lay with headset socket) 1x Dual-Channel 5w/8Ω Amplifier Jack
		Type-C	Standard USB 3.0 Type-C Port
	Software API	SLAMWARE™	/
Battery and Capacity		Capacity Specifications	16 Ah (Standard) 25 Ah (Optional)
		No-Load Operating Time	9.5h (16Ah) 15h (25Ah)
		Charging Time	3h-4h
		Battery Life	500 charges
Power Consumption Wheelset		Standby power consumption	32W (16Ah, No-load)
		Motion power consumption	39W (No-load)
		Full load power consumption	32W(Standby) 62W(Motion)
		Maximum access power consumption	228W
		Rated output	DC25.5V 2A
		Wheelset Parameters	6.5-inch In-Wheel Motor
1	Noise	Working noise	≤60dB
Operating Environment		Operating Temperature	0°C to +40°C



Charging point				
Name	Parameters			
Size	360mm*150mm*320mm			
Color	White			
Rated input	100-240V 50/60Hz 3A MAX			
Rated output	DC 25.5V 6A			
Rated input frequency	50/60Hz			
	Transportation and storage conditions	-25 ℃ to +55℃		
	Operating Humidity	30 to 70%rh (no condensation)		
	Height above sea level	≤2000m		

6. Commercial Scenarios

6.1 Restaurants and Ballrooms

In addition to improving service efficiency, food delivery robots reduce labor costs and deliver specialized solutions. The product provides welcome reception, self-service ordering, multi-point delivery, and other functionality that can be customized in accordance with customer requirements to realize product diversification and realize corporate competitiveness.



6.2 Hotels

Commercial smart delivery robots can be used to replace labor, reduce operating costs, and improve service efficiency. The product enables ordering by smartphone, unified cloud platform management, real-time equipment response, smart elevator controls, and other functionality to realize autonomous cross-floor robot delivery. Through autonomous smart operations and data-driven optimized management, we deliver brand differentiation for hotels and commercial buildings, enhancing corporate competitiveness.



7. Case Study

8-inch Touch Screen Non-Slip Tray x4 Amplifier • Mercury 2 Chassis

7.1 Mercury 2 Food Delivery Robot

7.2 Mercury 2 Hotel Delivery Robot + Smart Elevator Control 3.0

